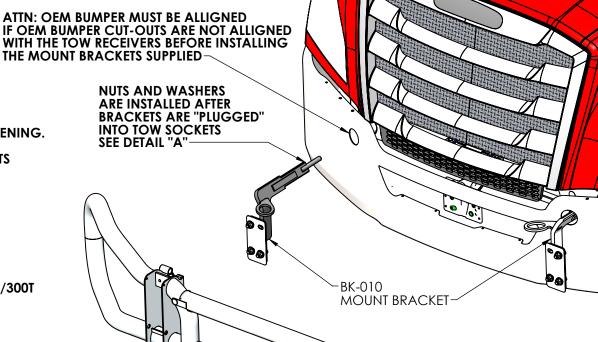
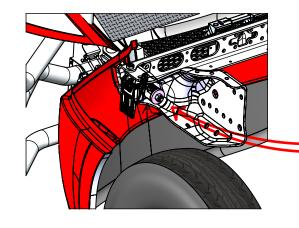
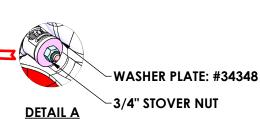
INSTALLING MG-100/200/300

- 1) INSTALL MOUNTING BRACKETS INTO THE TOW SOCKETS
- 2) OPEN TRUCK HOOD AND INSTALL NUTS AND WASHERS SHOWN IN DETAIL A
- 3) FULLY TIGTHEN NUTS ONTO STUD. TORQUE = 159 FT-LBS.
 ENSURE THAT STUD IS FREE OF LUBRICATION BEFORE TIGHTENING.
- 4) ATTACH THE BUMPER GUARD TO THE MOUNTING BRACKETS USING THE TOP TWO ROWS OF SLOTS ON THE GUARD. SHIMS SHOULD BE PLACED BETWEEN THE GUARD AND THE MOUNTING BRACKETS.
 HARDWARE: 5/8" NC X 1 3/4" BOLT, 5/8" WASHER & 5/8" STOVER NUT TORQUE TO 159 FT-LBS (6 PLACES)
- 5) THE GUARD IS INSTALLED. HOOD CAN NOW BE CLOSED. REFER TO DRAWING #54268 FOR INSTALLINGTHE MG-200T/300T IF REQUIRED.







MAGNUM TRAILER & EQUIPMENT INC.

	M	A	JN		M
--	---	---	----	--	---

FRACTIONS CHART						
1/8	.03125 .0625 .09375 .125 .15625 .1875 .21875	9/32 .28125 5/16 .3125 11/32 .34375 3/8 .375 13/32 .40625 7/16 .4375 15/32 .46875 1/2 .5	17/32 .53125 9/16 .5625 19/32 .59375 5/8 .625 21/32 .65625 11/16 .6875 23/32 .71875 3/4 .75	25/32 .78125 13/16 .8125 27/32 .84375 7/8 .875 29/32 .90625 15/16 .9375 31/32 .96875		

DIMENSIONS ARE IN INCHES				
TOLERANCES ARE:				
FRACTIONS	ANGLES			
+/- 1/16"	+/- 1°			
.XX"	.XXX"			
+/- 0.03"	+/- 0.005"			
DIMENSIONS TO	SHARP POIN			

UNIESS OTHERWISE SPECIFIED

SHEET NAME	TITLE						
BUMPER GUARD	BK-010 ON 2017 FREIGHTLINER CASCADIA						
CURRENT CUSTOMER	STOCK NUMBER		VENDOR NUMBER			WEIGHT - LB. 162.7	
	DRAWN BY	DRAWN DATE		CHECKED BY	CHECKED DATE		REV.
WO#	MD	9/24/2021		LS	9/27/2	27/2021	
SCALE	MODELLER	AA-59340		NUMBER OF	SHEETS		
1:4	MD			1			